BSIR 2019 ANNUAL MEETING



DELEGATE HANDBOOK

13^{тн}-15^{тн} NOVEMBER 2019 Manchester Central, Manchester, UK

BSIR Secretariat - British Society of Interventional Radiology (BSIR) 63 Lincoln's Inn Fields, London, WC2A 3JW Tel: +44 (0)20 7406 5998 | www.bsir.org



CORPORATE SPONSORS





MAJOR SPONSORS









CONTENTS

PAGE	CONTENTS
4	Welcome to BSIR 2019
5	General Information
6	Faculty Lists
7-9	Programme - Day 1
10	Scientific Sessions 1 & 2
11-13	Programme - Day 2
14	Scientific Sessions 3 & 4
15-16	Programme - Day 3
17	Scientific Sessions 5 & 6
18	Trainee Day Programme
19	SIRNR Programme
20	Educational Lounge Session Timetable
21	Active Learning Zone
22	Robert Bardsley Educational Grant
23	IR Social Event
24	BSIRT 2019
25-28	Poster List - Scientific
29-32	Poster List - Educational
33	BSIR 2020 Meeting Announcement
34	Sponsors List
35-36	Floor Plan & Site Plan
37	Social Media Hub
38-44	Adverts & Announcements

PLEASE VISIT THE BSIR 2019 MICROSITE: meeting.bsir.org

WELCOME TO BSIR 2019

Welcome to the British Society of Interventional Radiology (BSIR) Annual Scientific Meeting (ASM) 2019, 13 to 15 November in Manchester Central Convention Complex. This meeting provides a great opportunity to share the current clinical practices, new evidence and the innovative developments in Interventional Radiology (IR). More importantly this event fosters networking opportunities amongst interventional radiologists, trainees, medical students, allied healthcare professionals and industry partners.

The 2019 BSIR ASM programme looks to take a centre stage in Manchester that featured various exciting IR topics e.g. 'Why Diversity in IR?', Thoracic Aorta, Interventional Oncology, Orbital Malformation, NHS Reimbursement, Entrepreneurship in IR, Management of the Post-Partum Haemorrhage, various BSIR Debates e.g. Stroke Thrombectomy and Drug-eluting Devices for Lower Limb Occlusive Disease, Effective Team Working: How do we Learn from 'Errors'? and Paediatric IR. Based from previous great feedback, these are increasing interactive sessions e.g. fundamentals, workshops and masterclasses. In addition, there is an unrivalled parallel BSIRT and SIRNR programmes within the BSIR ASM.

This year we are truly privileged to have a huge presence of international faculty that have included-Prof. Ajay Chavan (Hannover, Germany), Prof Matt Callstrom (Mayo Clinic, USA), Prof Afshin Gangi (KCL, London and Strasbourg, France), Prof Fred Lee (Madison, USA), Dr Hirschel Mcginnis (USA), Dr Geert Lyckma (Hague, Netherlands), Dr Alex Tang (President of MySIR, Malaysia), Dr Kiang Hiong Tay (President Elect, College of Radiologists, Singapore) and Dr Shao Ong (National University Hospital, Singapore).

This year Gold Medal will be awarded to Dr Nick Chalmers from Manchester Royal Infirmary. The Wattie Fletcher lecture will be delivered by Dr Katharine Halliday from Nottingham University Hospitals on 'GIRFT and IR- What is going on out there?'. The 2019 Graham Plant Lecture will be delivered by the Travelling Professor Dr Raman Uberoi from Oxford University Hospital on 'Interventional Radiology-a 21st Century Speciality'.

In parallel, a huge thank you to our industry partners that have sponsored the learning in the educational lounges programme and the newly designed Active Learning Zones for hands on intervention that centred on both GI and non-vascular theme.

Last but not least, we are also proudly announcing the formal launch of Professor Anna Maria Belli Travelling Grant at BSIR ASM at the first Women & Diversity (W&D) Educational Networking Luncheon 12:30pm 14th Nov 2019. This is a significant milestone we have all achieved in promoting W&D in IR and we are looking forward to celebrate this amazing milestone with Prof Anna Maria Belli.

On that note, we are looking forward to welcoming everyone at BSIR ASM 2019 in Manchester.

Prof Tze Min Wah BSIR SPC Chair

Dr Lakshmi Ratnam Incoming SPC Chair

Dr Vivek Shrivastava Co-opted SPC member

Dr Raghu Lakshminarayan Past BSIR SPC Chair

Dr Peter Littler Incoming SPC member

Dr Elika Kashef Incoming SPC member



British Society of Interventional Radiology

GENERAL INFORMATION

SOCIAL EVENTS

A drinks reception will take place on Wednesday 13th November 2019 at approximately 6pm. This will be an ideal networking opportunity for sponsors, faculty and delegates.

The BSIR ASM 2019 – IR SOCIAL EVENT will take place on Thursday 14th November 2018 at 7:45pm in the Exchange Hall. Manchester Central Convention Complex, Windmill St, Manchester M2 3GX. The social event will provide an informal setting to network with street food from across the globe and numerous activities. Please collect your social event wristband in Exchange Foyer, if you wish to attend.

MICROSITE

The BSIR ASM 2019 Microsite can be accessed from your mobile phone or tablet via your internet browser. Please type the following url into your address bar: **meeting.bsir.org**

The microsite is regularly updated and can be accessed all year round. It stores all the relevant information that you need to attend our meetings, including how to book, programmes, attending faculty plus much more. Check it out now!

SOCIAL MEDIA HUB

The BSIR Social Media Hub is located in the Exchange Foyer. Here you can view and browse the BSIR Facebook, Twitter and Instagram accounts via dedicated BSIR tablets. We fully encourage you to Follow, Like, Share and Comment on both our social network accounts, during and after the meeting. Tag your meeting related comments with #BSIR2019 and they will be uploaded to our microsite, giving you a greater chance of networking opportunities and initiating discussion/debate with your fellow delegates. Go on – we would love to hear from you!





🛈 : /bsir_news

CPD & EVALUATION

To collect your CPD and certificate of attendance – visit bsir.org and evaluate the meeting. A digital certificate will be generated and sent to your email address. If you are a BSIR member it will also be available in your members locker.

EDUCATIONAL LOUNGE

The Educational Lounge, located in Exchange Hall, will host sponsor/industry led sessions during the meeting. The timetable, including session titles and presenters, can be viewed on page 20.

MASTERCLASSES

The Masterclass sessions in the meeting programme should be booked online prior to attending. Spaces are limited. These can booked online here:

www.bsir.org/meeting-booking/bsir-asm-2019-masterclasses/

AV

Opening and Closing Times:	3pm – 6pm 12th November 2019 8am – 6pm 13th November 2019 8am – 6pm 14th November 2019 8am – 2pm 15th November 2019
Location:	Speaker Preview - Exchange Foyer
REGISTRATION Opening and Closing Times:	8am – 6pm 13th November 2019 8am – 6pm 14th November 2019 8am – 2pm 15th November 2019

Location: Exchange Foyer

Please remember to bring your Booking Confirmation with QR Code. You will need this to register and collect your name badge. Failure to do so may result in delays and incur and admin fee.

FACULTY LISTS

Dr Aidan Shaw Dr Alex Barnacle Dr Andrew Hatrick Dr Andrew Healey Dr Anna Hardman Dr Anna-Maria Belli Dr Anthie Papadopoulou Dr Aws Alfahad Dr Bella Huasen Dr Ben Maher Dr Brian Stedman Dr Chris Hammond Dr Clare Bent Dr Conor Aleman Dr Conrad von Stempel Dr Costa Tingerides Dr Craig Jobling Dr Damian Mullan Dr David Breen Dr David Hinwood Dr David Kav Dr David Maudgil Dr Des Alcorn Dr Dominic Yu Dr Drew MaClean Dr Elika Kashef Dr Emma Beveridge Dr Fiona Lyall Dr Fiona Miller Dr Gareth Davies Dr Graham Munneke Dr Gregory Makris Dr Homoyon Mehrzad Dr Ian McCafferty

BSIR FACULTY

Dr Ian Renfrew Dr Jai Patel Dr Jon Bell Dr Jonathan Smith Dr Lakshmi Ratnam Dr Leto Mailli Dr Lynn Ling Dr Michael Gonsalves Dr Miltos Krokidis Dr Mo Hamady Dr Nabil Kibriva Dr Narayan Karunanithy Dr Nasim Tahir Dr Owen Dickinson Dr Paul Scott Dr Pavan Nairan Dr Peter Littler Dr Philip Haslam Dr Premal Patel Dr Raghu Lakshminarayan Dr Rahil Kassamali Dr Rajesh Bhat Dr Ram Kasthuri Dr Raman Uberoi Dr Ramita Dev Dr Richard Miles Dr Rob Jones Dr Robert Morgan Dr Robert Stockwell Dr Robin Williams Dr Ros Ahmad Dr Ross Tapping Dr Sam Byott Dr Sam Chakraverty

Dr Sam Chippington Dr Sam Stuart Dr Sarah O'Shea Dr Shao Ong Dr Shian Patel Dr Shilpi Pal Dr Simon McGuirk Dr Stephen Gregory Dr Steve Bandula Dr Teik Choon See Dr Tim Brvant Dr Tim Fotheringham Dr Trevor Cleveland Dr Victoria Burrows Dr Vivek Shrivastava Dr Zaid Ala Husam Aldin Mr Derek Edwards Mr Hamish Glencross Mr Ian Lumb Mr Jon Pearce Mr Martyn Wilson Mr Michael Gallagher Ms Amanda Yang Ms Balbir Bhambra Ms Jasmine Blacow Ms Kayleigh Hackett Ms Kerry Newton Ms Lauren Carr (Sweeney) Ms Marie Nixon Ms Mary Donnelly Ms Sviatlana Vasileuskava Prof Hans-Ulrich Laasch Prof Tze Min Wah

INVITED FACULTY

- Cdr Alan Nekrews Dr Adel Samson Dr Alex Tang Dr Ana Pinas Dr Andrew Plumb Dr Aubrey Smith Dr Ese Adiotomre Dr Geert J. Lycklama á Nijeholt Dr Harry Bardgett Dr Hirschel Mcginnis Dr John Griffiths Dr Katherine Halliday
- Dr Kiang Hiong Tay Dr Michael Robson Dr Neil McGuire Dr Nick Chalmers Dr Peter Cowley Dr Robert Lenthall Dr Siddhartha Wuppalapati Dr Simon Whiteley Dr Steve Kennish Dr Stuart Mitchell Miss Jill Cockrill Miss Theodora Pissanou
- Mr Jay Taylor Mr Nandan Haldipur Ms Carole Swindells Ms Janette Bambrook Ms Sri Gore Prof Afshin Gangi Prof Ajay Chavan Prof Andrew Bradbury Prof Fred Lee Prof Kevin Harris Prof Matt Callstrom Prof Ricky Sharma

FACULTY BIOS AVAILABLE ON THE BSIR 2019 MICROSITE: meeting.bsir.org

DAY 1 - WEDNESDAY 13TH NOVEMBER 2019

Time	Session	Торіс	Chairs* / Speakers
09:00 - 09:10 Exchange Auditorium	Welcome & Introduction		Dr Trevor Cleveland
09:10 - 10:00 Exchange Auditorium	State of the Art 1	Vascular (Thoracic):	Prof Mo Hamady* Dr Ramita Dey*
Auditorium		Treatment of Uncomplicated Type B Dissection - Findings & Consensus	Dr Kiang Hiong Tay
		Strategies to Reduce Risks of Spinal Cord Ischaemia in the Treatment of Aortic Disease	Prof Ajay Chavan
09:30 - 12:30 Learning Zone	Active Learning Zone	Hands on Interventions - Drop-in/Walk-in Session	Prof Hans-Ulrich Laasch* Mr Derek Edwards*
		(please see dedicated Learning Zone programme for more details)	Dr Damian Mullan*
10:00 - 10:30 Exchange Auditorium	Plenary 1	Interventional Oncology:	Prof Tze Wah* Dr David Breen*
		Interventional Oncology - The Current Status	Prof Matthew Callstrom
10:30 - 10:55 Exhibition Hall	-	SIG's Coffee Morning Networking	
10:30 - 10:55		Refreshment Break & Posters	
10:55 - 11:55 Exchange Auditorium	Scientific Session 1	Aortic, Visceral & Major Venous Intervention	Prof Mo Hamady* Dr Robin Williams*
10:55 - 11:55 Exchange 9	Scientific Session 2	Interventional Oncology	Dr Des Alcorn* Dr Homoyon Mehrzad*
12:00 - 12:30 Exchange Auditorium	Corporate Symposium 1	BVM Led Symposium	Dr Ros Ahmad* Dr Raghu Lakshminarayan*
Additorium		Why Diversity in Interventional Radiology?	Dr Hirschel Mcginnis
12:30 - 13:00 <i>Exchange</i>	Lunch Time Symposium	Stroke Thrombectomy: The Training Perspective	University of Dundee
Auditorium		Setting up a Regional Stroke Thrombectomy Service	Prof Graeme Houston
		Training the IR Team to Undertake Thrombectomy	Dr Sanjay Pillai
		Simulation & Cadaveric models for Thrombectomy	Ms Helen Donald-Simpson
12:30 - 13:15 Exchange 11	BSIRT Session 1	EBIR	Dr Raman Uberoi* Dr Conor Aleman
		Introduction & Overview of the Exam	Dr Raman Uberoi
		EBIR: Is this Beneficial for UK-based Trainees & Consultants?	Dr Rahil Kassamali
		EBIR: My Experience	Dr Lakshmi Ratnam
12:30 - 13:00 Educational Lounge	Industry Symposium	Cook: Pelvic Venous Embolisation "My Experience"	Dr Dave Beckett
		(please see dedicated Educational Lounge programme for more details)	
12:30 - 13:15		Lunch, Exhibition and Posters	

DAY 1 - WEDNESDAY 13TH NOVEMBER 2019

Time	Session	Торіс	Chairs* / Speakers
13:15 - 13:45 <i>Exchang</i> e	Wattie-Fletcher Lecture	Wattie-Fletcher Lecture	Dr Trevor Cleveland*
Auditorium		GIRFT and IR- What is going on out there?	Dr Katharine Halliday
13:50 - 14:50 Exchange 6/7	Masterclass A1	Vascular	Dr Raghu Lakshminarayan* Prof Ajay Chavan Dr Kiang Hiong Tay
13:50 - 14:50 Exchange 2/3	Masterclass B1	Urology Masterclass	Dr Steve Kennish* Dr Ros Ahmad* Dr Shao Ong Dr Harry Bardgett Dr Ese Adiotomre
13:50 - 14:50 Exchange 9	Plenary 2	Stroke Thrombectomy:	Dr Siddhartha Wuppalapati* Dr Vivek Shrivastava*
		Stroke Thrombectomy - A Step Wise Approach for the Vascular IR	Dr Peter Cowley
		Working with Interventional Radiologists: The Hague Model	Dr Geert J. Lycklama á Nijeholt
		Stroke thrombectomy: current evidence and future trends	Dr Aubrey Smith
13:55 - 15:40 Exchange Auditorium	SIRNR Session	SIRNR Symposium (see dedicated SIRNR programme for more details)	Ms Lauren Carr (Sweeney) Ms Kayleigh Hackett Ms Marie Nixon Ms Amanda Yang Ms Kerry Newton Ms Jasmine Blacow Mr Jon Pearce Mr Ian Lumb
14:55 - 15:25 Educational Lounge	Industry Symposium	BTG: Treatment of Pulmonary Embolism	Dr Narayan Karunanithy
	7	(please see dedicated Educational Lounge programme for more details)	
14:55 - 15:55 Exchange 9	BSIR Session 1	Fostering Diversity & Talent in Interventional Radiology (IR):	Dr Shilpi Pal* Dr Fiona Miller*
		Nurturing Leadership in Interventional Radiology	Prof Tze Min Wah
		The current state of training and is flexible training a myth?	Dr Victoria Burrows
		The Real Threat to Interventional Radiology	Dr Sam Chakraverty
14:55 - 15:55 Exchange 6/7	Masterclass A2	Vascular	Dr Raghu Lakshminarayan* Prof Ajay Chavan Dr Kiang Hiong Tay
14:55 - 15:55 Exchange 2/3	Masterclass B2	Urology	Dr Steve Kennish* Dr Ros Ahmad* Dr Shao Ong Dr Harry Bardgett Dr Ese Adiotomre
15:30 - 16:00 Educational Lounge	Industry Symposium	Boston: Jetstream – A Tool to Reduce Amputations (please see dedicated Educational Lounge programme for more details)	Dr Richard O'Neill

DAY 1 - WEDNESDAY 13TH NOVEMBER 2019

Time	Session	Торіс	Chairs* / Speakers
15:55 - 16:15		Refreshment Break & Posters	
16:15 - 17:00 Exchange Auditorium	State of the Art 2	Interventional Oncology:	Dr Philip Haslam* Dr Steve Bandula*
, autonam		The Technological Evolution & Innovation in IO: Where are we Now?	Prof Fred Lee
		The State of the Art IO Service Development: The Strasbourg Insight	Prof Afshin Gangi
16:15 - 17:00 <i>Exchange</i> 9	Plenary 3	Orbital Vascular Malformation:	Dr Lakshmi Ratnam* Dr Alex Barnacle*
		The Clinical Picture	Mrs Sri Gore
		How to Diagnose & Treat Orbital Vascular Malformations	Dr Alex Barnacle
16:15 - 17:00 Exchange 4/5	BSIR Workshop 1	Innovation in IR: The Role of NICE	Prof Kevin Harris
Excilariye 4/5		Regulation in IR: The Role of MHRA	Dr Neil McGuire
17:05 - 17:50 Exchange 1	Masterclass E1	Image Guided Ablation	Dr David Kay* Dr David Breen* Dr Peter Littler* Prof Afshin Gangi Prof Fred Lee Prof Matthew Callstrom
17:05 - 17:50 Exchange Auditorium	State of the Art 3	The Key to Unlock the Myth of NHS Reimbursement: Understanding Clinical Coding ir IR	Dr lan McCafferty* Dr Lakshmi Ratnam*
		Clinical EWG Perspective	Dr Craig Jobling
		HSCIC Perspective	Miss Jill Cockrill
17:05 - 17:50 Exchange 4/5	BSIR Workshop 2	Research in IR: How to Interpret a Meta-analysis?	Dr Andrew Plumb Dr Vivek Shrivastava
17:55 - 18:35 Exchange Auditorium	BSIR Session 2	Morbidity and Mortality: The Challenge Faced - East vs West	Dr Teik Choon See (UK) Dr Peter Littler (UK) Dr Kiang Hiong Tay (Singapore) Dr Alex Tang (Malaysia)

18:00 - 19:15

Welcome Drinks Reception





ORDER: TITLE & SPEAKER

- **1** Sharp Recanalisation of Central Vein Occlusions in the Thorax: Experience from a Tertiary Centre Callum Stove
- 2 Endovascular management of Mycotic Aortic Aneurysms- A 20-year experience from a single UK centre Sapna Puppala
- **3 Why we should embolise the branches in type II Endoleak embolisation?** Tze Yuan Chan
- 4 Inferior Mesenteric Artery associated type II Endoleaks Are they predictable? Asaad Osman
- 5 **Re-audit and 5 year experience of IVC filter retrieval rates at a UK teaching hospital** James Davies
- 6 Are We Good Enough? A 11 Year Review Of EndoVascular Aneurysmal Repair (EVAR) Outcome In A Low Volume Centre Within United Kingdom Fiona Lyall

SCIENTIFIC SESSION 2: Interventional Oncology Exchange 9 - 10:55-11:55, Wednesday 13th November 2019 Moderators: Dr Des Alcorn & Dr Homoyon Mehrzad

ORDER: TITLE & SPEAKER

- 1 Targeted interventional therapies in Hepatocellular Carcinoma: Comprehensive imaging based analysis of disease outcome and prognostic factors affecting local tumor control Maimoona Siddique
- 2 Use of ultrasound only for cryoablation guidance: initial experience Alex Barnacle
- **3** The value of renal mass biopsy before percutaneous cryoablation: Shall we wait for the results? Matthew Morgan
- 4 Reducing Organ Motion During Interventional Radiology Procedures Using High Frequency Jet Ventilation Arameh Aghababaie
- 5 **Post-ablation syndrome following percutaneous thermal pulmonary ablation: A prospective study** Amy Carter
- 6 The effect of tumour devascularisation following chemoembolisation and impact on survival in patients with hepatocellular carcinoma. Callum Stove

FULL ABSTRACTS AVAILABLE ON THE BSIR 2019 MICROSITE: **meeting.bsir.org**

DAY 2 - THURSDAY 14TH NOVEMBER 2019

Time	Session	Торіс	Chairs* / Speakers
07:55 - 08:25 Exchange 1	Industry Session	Penumbra: Indigo System: A potential paradigm shift in acute clot management in arterial and venous occlusions?	Dr Bella Huasen
08:30 - 09:10 Exchange	BSIR Debate	IR Empowering Stroke Thrombectomy?	Dr Trevor Cleveland*
Auditorium		Pro Against	Dr Raghu Lakshminarayan Dr Robert Lenthall
08:30 - 09:10 <i>Exchange 4/5</i>	Fundamentals 1	Coiling/Embolics	Dr Rajesh Bhat Dr Alex Tang
09:15 - 10:00 Exchange 4/5	Fundamentals 2	Paediatric IR	Dr Alex Barnacle Dr Simon McGuirk
09:15 - 10:00 <i>Exchange</i> 9	Plenary 4	IR Service Delivery - Leading the Change & Innovation	Dr Tze Wah* Dr Robert Morgan*
		Stepping out of the shadow: a look forward	Dr Trevor Cleveland
		Entrepreneurship in IR	Prof Fred Lee
09:15 - 10:00 <i>Exchange 1</i>	Fundamentals 3	Implanted Port	Dr Ram Kasthuri Dr Emma Beveridge
09:30 - 12:30 <i>Learning Zone</i>	Active Learning Zone	Hands on Interventions - Drop-in/Walk-in Session (please see dedicated Learning Zone programme for more details)	Mr Derek Edwards*
09:30 - 10:00 Educational Lounge	Industry Symposium e	Guerbet: Non-target embolisation, HCC & PAE (please see dedicated Educational Lounge programme for more details)	Dr Hami Mehrzad Dr Sachin Modi
10:00 - 11:00 Exchange 11	Corporate Symposium 2 & Workshop	Shionogi: Be guided by the science of TPO- RAs: An interactive session on innovation in the management of severe thrombocytopenia in patients with chronic liver disease undergoing an invasive procedure	Dr Homoyoon Mehrzad Dr Andrew Holt
10:30 - 10:55 Exhibition Hall	-	SIGs Coffee Morning Networking	
10:30 - 10:55		Refreshment Break & Posters	
11:00 - 12:00 Exchange Auditorium	Scientific Session 3	Peripheral Vascular Intervention	Dr David Maudgil* Dr Anthie Papadopoulou*
11:00 - 12:00 Exchange 9	Scientific Session 4	GI / Hepatobiliary / Genitourinary	Dr Teik Choon See* Dr David Hinwood*
12:00 - 12:30 Exchange Auditorium	Corporate Symposium 3	Boston Scientific: Pharmacomechanical Thrombectomy an ATTRACTive proposition ATTRACT' perspective NICE guidance	Dr Vivek Shrivastava* Dr Narayan Karunanithy Dr Charles Tapping

DAY 2 - THURSDAY 14TH NOVEMBER 2019

Time	Session	Торіс	Chairs* / Speakers
12:30 - 13:20 Educational Loung	- ge	W&D Networking Luncheon	Dr Ros Ahmad* Dr Elika Kashef* Dr Shilpi Pal*
		W&D Talk: Unconscious Bias	Dr Ros Ahmad
		Formal Launch of Professor Anna Maria Belli Travelling Grant (PAMBTG) Celebratory Reception with Prof Anna Maria Belli	Prof Tze Min Wah* Dr Fiona Miller*
12:30 - 13:15 Exchange 11	BSIRT Session 2	BSIRT AGM	Dr Greg Makris*
		A Practical Guide to Consultant Interviews: Preparation - Q&A	Dr Ben Maher* Dr Vicky Burrows* Dr Jon Bell
12:30 - 13:20		Lunch, Exhibition and Posters	
13:20 - 14:00 Exchange Auditorium	Graham Plant Lecture	Graham Plant Lecture	Dr Trevor Cleveland* Dr lan McCafferty*
Additionam		Interventional Radiology-a 21st Century Speciality	Dr Raman Uberoi
4:00 - 14:20 Exchange	BSIR Session 3	Gold Medal Presentation	Dr Nick Chalmers
Auditorium		BSIR Honorary Fellow	Mr Jayesh Tailor
		Inauguration of Incoming President	Dr lan McCafferty
14:20 - 15:10 Exchange Auditorium	BSIR AGM	(see AGM information for more details)	Dr lan McCafferty*
14:20 - 15:10 Exchange 9	SIRNR AGM	(see AGM information for more details)	Ms Lauren Carr (Sweeney)* Ms Kayleigh Hackett* Ms Marie Nixon* Ms Amanda Yang* Ms Kerry Newton* Ms Jasmine Blacow*
15:15 - 16:15 Exchange 2/3	Masterclass C1	Fistula Creation & Maintenance	Dr Narayan Karunanithy Dr Rob Jones
15:15 - 16:15 Exchange 4/5	Masterclass D1	Complex Line Insertion: Tips & Tricks	Dr Paul Scott Dr Graham Munneke
15:15 - 16:15 Exchange 6/7	BSIR Workshop 3	BSIR Workshop 3	Dr Ros Ahmad* Dr Raghu Lakshminarayan*
		Influencing the 'Change' in IR - The Art of Negotiation	Ms Carole Swindells
15:15 - 16:15 Exchange 1	Masterclass E2	Image Guided Ablation	Dr David Kay* Dr David Breen* Dr Peter Littler* Prof Afshin Gangi Prof Fred Lee Prof Matthew Callstrom

Refreshment Break & Posters

DAY 2 - THURSDAY 14TH NOVEMBER 2019

Time	Session	Торіс	Chairs* / Speakers
16:35 - 17:35 Exchange 1	SIRNR Workshop	The Role of Allied Healthcare in IR-Interventional Oncology (IO)	Ms Marie Nixon Mr Michael Gallagher Ms Balbir Bhambra Mr Hamish Glencross Ms Amanda Yang Ms Lauren Carr (Sweeney) Mr Martyn Wilson Ms Janette Bambrook
16:35 - 17:35 Exchange 2/3	Masterclass C2	Fistula Creation & Maintenance	Dr Narayan Karunanithy Dr Rob Jones
16:35 - 17:35 Exchange 4/5	Masterclass D2	Complex Line Insertion: Tips & Tricks	Dr Paul Scott Dr Graham Munneke
16:35 - 17:35 Exchange 6/7	BSIR Workshop 4	Non-Vascular Intervention: Oesophageal Stent, RIG & Misc	Dr Lynn Ling Dr Costa Tingerides
16:35 - 17:35 Exchange 9	BSIR Session 4	Registry & Audit Update	Dr Ross Tapping* Dr Fiona Miller*
		National Safety and Quality in Interventional Radiology: An Update	Dr Teik Choon See
		A Map of Paeds IR Service Provision in United Kingdom	Dr Simon McGuirk
		National Vascular Registry (NVR): An Update	Dr Fiona Miller
		A snapshot survey on critical limb ischaemia	Dr Victoria Burrows
17:40 - 18:40 Exchange Auditorium	BSIR Session 5	Complex IR Cases Panels:	Dr Brian Stedman* Dr Elika Kashef*
Auditorium		Panel A: Dr Alex Tang, Dr Kiang Hiong Tay, Dr TC See, Dr Raghu Lakshminarayan	>
		Panel B: Prof Afshin Gangi, Prof Fred Lee, Prof Matt Callstrom, Prof Ajay Chavan	
19:00 - 19:30 Foyer	BSIR Session 6	Poster Competition Winners: On The Soap Box	Dr Vivek Shrivastava* Dr Lakshmi Ratnam*
19:45 - LATE		BSIR Social Event	



SCIENTIFIC SESSION 3: Peripheral Vascular Intervention Exchange Auditorium - 11:00-12:00, Thursday 14th November 2019 Moderators: Dr David Maudgil & Dr Anthie Papadopoulou

ORDER: TITLE & SPEAKER

- 1 Carbon dioxide angiography in children Premal Patel
- 2 Hepatic pseudoaneurysm formation after blunt and penetrating traumatic liver injury: a level 1 trauma centre experience Elika Kashef
- All cause mortality following the use of drug eluting technology in infrainguinal arterial disease: five year retrospective case series.
 Rosemary Cadwallader
- **4 PE risk stratification for patients presenting with an acute PE: audit of our current practice** Jonathan Jackson
- 5 Percutaneous Stenting of Malignant Occlusion of the Superior Mesenteric Vein in Midgut Neuroendocrine Tumours Conrad von Stempel
- 6 Outcomes to aid clinical practice in iliac intervention Callum Stove

SCIENTIFIC SESSION 4: GI / Hepatobiliary / Genitourinary Exchange 9 - 11:00-12:00, Thursday 14th November 2019 Moderators: Dr Teik Choon See & Dr David Hinwood

ORDER: TITLE & SPEAKER

- 1 Safety, technical success and diagnostic accuracy of transjugular liver biopsy in adults and children with native and transplant livers. Priyan Tantrige
- 2 Portosystemic Shunt Embolisation: A Single-Centre Case Series Sonal Tripathi
- **3 Percutaneous nephrolithotomy (PCNL) outcomes in children less than three years old** Alex Barnacle
- **4 "Radial Force" of GI stents lack of standards, understanding and transparency.** Hans-Ulrich Laasch
- 5 Endovascular assessment and treatment of recurrent testicular varicoceles: technical and clinical outcomes Clare Bent
- 6 Percutaneous Transhepatic Cholangiography (PTC) and Stenting: Comparison of Mortality at a Large Volume Tertiary Centre with the BSIR Biliary Stent Registry (BDSR) Jonathan Smith

FULL ABSTRACTS AVAILABLE ON THE BSIR 2019 MICROSITE: meeting.bsir.org

DAY 3 - FRIDAY 15TH NOVEMBER 2019

Time	Session	Торіс	Chairs* / Speakers
08:30 - 09:10 Exchange Auditorium	Plenary 5 - Debate	Debate: In the Light of Recent Trials, Drug-eluting Devices for Lower Limb Occlusive Disease Should be Avoided	Dr Trevor Cleveland*
		Pros	Dr Miltos Krokidis
		Cons	Dr Robert Morgan
08:30 - 09:10 <i>Exchange</i> 9	MDT	Cancer MDT: The Role of Loco-regional Therapy 8 Immunotherapy	Dr David Breen* Prof Ricky Sharma* Prof Afshin Gangi Prof Fred Lee Prof Matthew Callstrom Dr Adel Samson
09:15 - 10:10 Exchange Auditorium	Plenary 6	Management of the Post Partum Haemorrhage - Evidence in Practice	Dr Lakshmi Ratnam* Dr Leto Mailli*
		Management of PPH: Options & Evidence	Dr Ana Pinas
		Embolisation: When & How?	Dr lan Renfrew
09:15 - 10:10 <i>Exchange 1</i>	Live Cases	Vascular and IO 1: Dr Marco Manzi, Director in Interventional Radiology of the Abano Terme- Crural Angioplasty	Dr Raghu Lakshminarayan* Dr Stephen Gregory*
		2: Dr Antonio Gaetano Rampoldi, Medical director in Interventional Radiology of the Niguarda- Transarterial Chemoembolisation (TACE)	
09:15 - 10:10 <i>Exchange</i> 9	BSIR Session 7	Biliary Round Table	Prof Hans-Ulrich Laasch* Dr Dominic Yu* Dr Clare Bent Dr Sarah O'Shea Miss Theodora Pissanou
10:15 - 11:15 Exchange 9	Scientific Session 5	Farrago	Dr Richard Miles* Dr Andrew Hatrick*
10:15 - 11:15 Exchange Auditorium	Scientific Session 6	Embolisation	Dr Elika Kashef* Dr Graham Munneke*
11:20 - 12:00 Exchange	Trial Update	Trial Update	Dr Peter Littler* Dr Jai Patel*
Auditorium		Paclitaxel Assisted Balloon Angioplasty of Venous Stenosis in Haemodialysis Access (PAVE) Trial: Ar Update	
		Percutaneous Hepatic Perfusion in Patients With Hepatic-dominant Ocular Melanoma (FOCUS): An Update on Chemosat Data	Dr Brian Stedman
		BASIL-3: An Update	Prof Andrew Bradbury
11:20 - 12:00 Exchange 9	Fundamentals 4	IR in Anaesthesia & Sedation Made Easy	Dr Simon Whiteley

DAY 3 - FRIDAY 15TH NOVEMBER 2019

Time	Session	Торіс	Chairs* / Speakers
12:05 - 12:35 Exchange Auditorium	Corporate Symposium 4	BTG:	Dr David Breen* Prof Tze Wah*
Auunonum		Cryoablation of Lung Tumours	Prof Matthew Callstrom
12:30 - 13:15 Exchange 9	BSIRT Session 3	Fellowships - Advice & Experiences	Dr Drew Maclean* Dr Fiona Lyall*
		Aus NZ Canada Sinagpore	Dr Rahil Kassamali Dr Aws Alfahad Dr Ben Maher Dr Shao Ong
12:35 - 13:35		Brunch & Posters	
13:40 - 15:10 Exchange Auditorium	Plenary 7	Effective Team Working: How do we Learn from 'Errors'?	Dr Jonathan Smith* Dr Chris Hammond*
Additonum		Learning from Gina's Story at Doncaster	Mr Nandan Haldipur
		Royal Navy perspective	Cdr Alan Nekrews
		Civil Aviation Authority perspective	Dr Stuart Mitchell
		Learning from a Paediatric PCNL Case at Leeds Children Hospital	Dr Nasim Tahir
13:40 - 15:10 Exchange 9	Plenary 8	Paediatric Interventional Radiology (IR)	Dr Sam Stuart
Exclidinge 9		Angiography in Children	Dr Premal Patel
		Trauma Intervention in Children	Dr Sam Byott
		Vascular Access in Children	Dr Andrew Healey
		Urology Intervention in Children	Dr Sam Chippington
15:15 - 15:40 Exchange	State of the Art 4	Recent Advances	Dr Raghu Lakshminarayan*
Auditorium		Hybrid Angio-CT in IR/IO: New Principles and Angiographic Google Map in Seeing the Unseen	Dr Alex Tang
15:40 - 16:00 <i>Exchange</i>	BSIR Session 8	BSIR Communication	Dr Peter Littler*
Auditorium		How to become an IR superstar!	Dr Richard Miles
16:00 - 16:10 Exchange Auditorium	Meeting Close	Closing Remarks	Dr lan McCafferty BSIR President



SCIENTIFIC SESSION 5: Farrago

Exchange 9 - 10:15-11:15, Friday 15th November 2019 Moderators: Dr Richard Miles & Dr Andrew Hatrick

ORDER: TITLE & SPEAKER

- 1 How correct comorbidity coding can transform IR departmental income Drew Maclean
- 2 Is the CIRSE curriculum for medical students implemented into UK medical school teaching programmes? Krishan Odedra
- **3 Interventional Radiology Day Case Discharge Summaries: Are we meeting national standards?** John Sammut
- 4 Transient mydriasis: a previously unreported phenomenon associated with orbital sclerotherapy Alex Barnacle
- 5 Variation of internal diameters and flow rates of percutaneous drainage catheters. Graham Milward
- 6 Meeting the challenge of Montgomery David Flowers

SCIENTIFIC SESSION 6: Embolisation

Exchange Auditorium - 10:15-11:15, Friday 15th November 2019 Moderators: Dr Elika Kashef & Dr Graham Munneke

ORDER: TITLE & SPEAKER

- 1 Prostate artery embolisation for benign prostate hyperplasia: mid to long term outcomes from a United Kingdom single-centre cohort Kiran Reddy
- 2 Geniculate artEry embolisatioN in patiEnts with oSteoarthrItiS of the knee (GENESIS): Preliminary Results James Briggs
- **3 Haemorrhage from pulmonary arteriovenous malformations during pregnancy. A case series.** Ali Alsafi
- **Prophylactic embolisation of angiomyolipomas with absolute alcohol: a single centre experience** Matthew Seager
- 5 Comparing invasive and non-invasive analgesic protocols in uterine fibroid embolisation: a systematic review Ahmed El- Zein
- 6 Final Results of the Optisphere Uterine Fibroid Embolization (UFE) Study: a prospective study and multivariate analysis of a new, spherical, resorbable embolic agent Drew Maclean

FULL ABSTRACTS AVAILABLE ON THE BSIR 2019 MICROSITE: **meeting.bsir.org**

TRAINEE DAY - FRIDAY 15TH NOVEMBER 2019

Time	Session	Торіс	Chairs* / Speakers
09:00 - 09:10 Exchange 11	Welcome Talk		Dr Shian Patel
09:10 - 10:35 Exchange 11	Fundamentals	Vascular Non-Vascular Paeds IR Interventional Oncology IR in 2030	Dr Shian Patel* Dr Greg Makris* Dr Elika Kashef Dr Phil Haslam Dr Sam Chippington Prof Matt Callstrom Prof Afshin Gangi
10:35 - 10:45 Exchange Hall	Refreshments		
10:45 - 12:30 Learning Zone	Industry Hands-on		
12:30 - 13:00 Exchange Hall	Lunch		
13:00 - 15:30 Exchange 11	Choosing IR as a Career	Now we have Robots Innovation in IR IR training The Radiology Interview	Dr Shian Patel* Dr Greg Makris* Prof Mo Hamady Prof Fred Lee Dr Conor Aleman Dr Yiwang Xu
15:40 - 16:00 Exchange	BSIR Session 8	BSIR Communication	Dr Peter Littler*
Auditorium		How to become an IR superstar!	Dr Richard Miles



SIRNR PROGRAMME



BSIR SIRNR 2019 Programme Day One - Wednesday 13th November

Time	Session	Торіс	Chairs* / Speakers
13:55 - 14:00 Exchange Auditorium	Introductions	Brief introduction to new committee members and explanation of roles New chair introduction	Ms Lauren Carr (Sweeney)* Ms Kayleigh Hackett* Ms Marie Nixon* Ms Amanda Yang* Ms Kerry Newton* Ms Jasmine Blacow*
14:00 - 14:20	Presentation 1	Overseas Interventional Projects	Ms Kayleigh Hackett Ms Mary Donnelly
14:20 - 14:40	Presentation 2	Vascular Abnormalities	Mr Jon Pearce
14:40 - 15:00	Presentation 3	Role of the AP in IR	Mr Ian Lumb
15:00 - 15:20	Presentation 4	Cryoablation	Ms Balbir Bhambra Mr Hamish Glencross
15:20 - 15:40	Presentation 5	Extending Skills Of Radiology Nurses In Order To Increase Surgical Time In Vascular Theatres	Ms Amanda Yang



BSIR SIRNR 2019 Programme Day Two - Thursday 14th November

Time	Session	Торіс	Chairs* / Speakers
14:20 - 15:10 Exchange 9	SIRNR AGM		Ms Lauren Carr (Sweeney)* Ms Kayleigh Hackett* Ms Marie Nixon* Ms Amanda Yang* Ms Kerry Newton* Ms Jasmine Blacow*
16:35 - 17:35 Exchange 1		The Role of Allied Healthcare in IR-Interventional Oncology (IO)	Ms Marie Nixon Mr Michael Gallagher Ms Balbir Bhambra Mr Hamish Glencross Ms Amanda Yang Ms Lauren Carr (Sweeney) Mr Martyn Wilson Ms Janette Bambrook

A	LL SESSIONS WILL BE HELD IN THE EDUCATIONAL LOUNGE UNLESS OTHERWISE INDICATED
Time	Sponsor, Session Title & Chairs/Speakers
	DAY ONE - WEDNESDAY 13TH NOVEMBER 2019
12.30-13.00	COOK Pelvic Venous Embolisation " My Experience" Dr Dave Beckett, Consultant Radiologist Bournemouth
14.55-15.25	BTG Treatment of Pulmonary Embolism: Setting Up an Effective Service with Acoustic Pulse Thrombolysis Dr Narayan Karunanithy. Guy's and St Thomas' NHS Foundation Trust
15.30-16.00	BOSTON Jetstream – A Tool to Reduce Amputations Dr Richard O'Neill, Consultant Interventional Radiologist, Nottingham University Hospitals NHS Trust
	DAY TWO - THURSDAY 14TH NOVEMBER 2019
07:55-08:25	PENUMBRA (Exchange 1) Industry Session Penumbra: Indigo System: A potential paradigm shift in acute clot management in arterial and venous occlusions? Dr Bella Huasen, Preston Royal Hospital
09.30-10.00	GUERBET Non-target embolisation: from concept to clinical situation Dr Hami Mehrzad, University Hospital Birmingham
	'Sequring the future' in HCC and PAE - our experience so far Dr Sachin Modi, University Hospital Southampton NHS Foundation Trust
10.00-11:00	 SHIONOGI (Exchange 11) Be guided by the science of TPO-RAs: An interactive session on innovation in the management of severe thrombocytopenia in patients with chronic liver disease undergoing an invasive procedure Dr Homoyoon Mehrzad, Consultant Radiologist & Dr Andrew Holt, Consultant Hepatologist, Queen Elizabeth Hospital Birmingham



Hands on Interventions

Wednesday 13th & Thursday 14th November 2019, 9.30 – 12.30 (Exchange Hall) Organisers: Derek W. Edwards & Hans-Ulrich Laasch

The Active Learning Zone will be held as an open access session with 7 stations offering practical experience in the following procedures:

- 1. Percutaneous drainage and nephrostomy
- 2. Percutaneous biliary drainage and stenting
- 3. Gastrostomy insertion
- 4. Gastrostomy aftercare
- 5. Paediatric vascular access
- 6. Radial access for vascular procedures
- 7. GI stent technology

Stations will be manned by experts, who will explain the procedures and devices available and discuss any aspects of the procedures. Attendance will be limited to 6 delegates per station. Practitioners from all backgrounds and levels of training, incl. nurses, radiographers and medical students are cordially invited. The learning centre has been generously supported with grants and phantoms by COOK Medical, Merit Medical, UK Medical and Minnova Medical Foundation.

TEACHING FACULTY:

Alex Barnacle, London Clare Bent, Bournemouth Gareth Davies, Llantrisant Owen Dickinson, Rotherham Derek Edwards, Manchester Tim Fotheringham, London Nabil Kibriya, London Anna Hardman, Rotherham Hans-Ulrich Laasch, Manchester Damian Mullan, Manchester Pavan Najran, Manchester Sarah O'Shea, Manchester Prem Patel, London Robert Stockwell, Chorley Raman Uberoi, Oxford Sviatlana Vasileuskaya, Manchester



ROBERT BARDSLEY EDUCATIONAL GRANT

Educational Grant in the memory of Robert Bardsley (14th October 1953 -1sth May 2019) funded by UK Medical Ltd

Robert Bardsley was a well-known and much-loved figure in Interventional Radiology circles dating back to the early 1980's. He trained as a radiographer in Manchester and moved to industry in 1984.

He was a real character with an infectious sense of humour and a passion for all things interventional. He was deeply conscientious, and patient orientated in his work and would think nothing of driving hundreds of miles at the crack of dawn to attend cases if it was needed.

He had a vast procedural knowledge too and liked nothing better than to pass on his knowledge to his team. As a Director of UK Medical he was instrumental in helping build the company and for introducing many important products that have a key role in helping patients and clinicians today.

Rob's favourite time of the year was the BSIR annual meeting. He attended every meeting since its inception and indeed kept all the name badges! UK Medical have therefore paid tribute to Rob's memory by supporting something that reflected his passion for Interventional Radiology and the BSIR community as a whole.

UK Medical have kindly made available an Educational Grant Fund that will be administered by the BSIR



UK**MED/CAL**®

It's Interventional.

Full details of the Robert Bardsley Educational Grant Fund will be added to the BSIR website and circulated to BSIR members in the coming months

BSIR ASM 2019 - IR SOCIAL EVENT

14^{тн} NOVEMBER 2019 19:45 - 23.45 MCCC EXCHANGE HALL



NEW THIS YEAR:

The BSIR will be hosting an Annual IR Street Party in the Exhibition Hall

Sample Street Food from across the globe

Interactive activities

Informal Social Setting

Perfect networking opportunity

COLLECT YOUR WRISTBAND FROM SOCIAL EVENT DESK IN THE EXCHANGE FOYER FROM WEDNESDAY 13TH NOVEMBER 2019

BSIRT 2019 TRAINEE DAY

15TH NOVEMBER 2019

Manchester Central Convention Complex Windmill Street, Manchester M2 3GX

BSIR Secretariat - British Society of Interventional Radiology (BSIR), 63 Lincoln's Inn Fields, London, WC2A 3JW Tel: +44 (0)20 7406 5998 | www.bsir.org



OP001859	Skin pigmentation associated with bleomycin sclerotherapy: a preventable complication Alex Barnacle
SPOP001869	Does duration of angioplasty balloon inflation impact result? Alex Nath
SP001760	General Anaesthesia versus Local Anaesthesia in the Treatment of Acute Ischaemic Stroke with Mechanical Thrombectomy Alexander Shuttleworth
OP001698	Reducing radiation dose associated with adrenal vein sampling following the installation of a new angiography machine. Ali Alsafi
OP001886	Diagnosing acute right heart strain in pulmonary embolism; a 2nd loop audit of our accuracy and its clinical implications. Amit Gupta
SP001881	Single tertiary centre outcomes of the oesophageal Beta stent with recent use of endo-sutures Amit Gupta
SP001814	Assessing Risk of Percutaneous Trans-hepatic Biliary Drainage (PTBD): Preliminary Results From a Multi-Centred Prospective Cohort Study. Andrew Macdonald
SPOP001970	Consent in CT Guided Lung Biopsy; Conforming to the standard or blissfully unaware? Azhar Ali
SPOP001967	Novel risk stratification tool in percutaneous trans-thoracic lung biopsies Azhar Ali
OP001943	Thyroid fine needle aspiration cytology: does needle size matter? Bahir Almazedi
SPOP001925	"It was like that when I got here": Embolisation for Iatrogenic Renovascular Injuries Benjamin Hawthorn
SP001933	Fluoroscopy Time And Clinical Outcomes In Combined Use Of Fluoroscopy And Endoscopy In The Insertion Self-Expanding Metallic Colonic Stents Bhavin Kawa
SPOP001877	Outcomes to aid clinical practice in iliac intervention Callum Stove
SPOP001848	CT Angiography in patients undergoing Transcatheter aortic valve implantation (TAVI) Ceri Rowlands
SPOP001954	Diagnostic Adequacy and Complication Rates of Image-Guided Percutaneous Lung Biopsy in a District General Hospital Chee Yip Kan
SPOP001947	External percutaneous transhepatic biliary drainage: outcomes at a tertiary centre Chloe Sew Hee
OP001894	Endovascular glue embolization of parastomal varices - a retrospective case series Christopher Miller
SPOP001764	Prostate Artery Embolisation for Bladder Outflow Obstruction (BOO) secondary to Benign Prostatic Hyperplasia Christopher Sparks

SPOP001944	Clinical outcomes of placement of the Uventa ureteric stent-graft Clare Bent
SPOP001940	Outcomes for hepatocellular cancer (HCC) treatment at a District General Hospital. Clare Bent
SP001839	Management of acquired renal arteriovenous fistulae by embolization. A retrospective study. Craig Ferguson
SP001838	Recanalizing tracts of displaced percutaneous tubes, a retrospective study. Craig Ferguson
SP001742	Retrospective analysis of time to nephrostomy and impact on renal function in suspected pyonephrosis Daniel Kearns
SP001751	Ultrasound Guided Paediatric Renal Biopsy: Auditing Our Local Practice Linda Watkins
SPOP001786	A single centre retrospective review of the use of CT angiography in the investigation of acute aortic syndrome (AAS) -Time for change Victoria Burrows
SP001791	Hounsfield Unit measurements in Peripheral Arterial Disease Emma Scott
SPOP001752	The great migration: predicting uterine fibroid migration after uterine artery embolization Eric Yiman Auyoung
SP001957	Varicocele embolisation compared to surgery for the treatment of symptomatic varicoceles: a systematic review Faris Raza
SPOP001827	Uterine Fibroid Embolization (UFE) with Optisphere does not impact Ovarian Reserve: A Prospective Study Ganesh Vigneswaran
SPOP001728	Are Interventional Radiology and Allied Specialities Neglected in Undergraduate Medical Education? A Systematic Review Iakovos Theodoulou
OP001668	Synchronous stenting of patients presenting with simultaneous duodenal and biliary obstruction James Fish
SPOP001797	Role of a vascular radiology led renal transplant MDT in reducing intra operative complications Jeevan Mahaveer
SPOP001744	Early Experience of the Heli-FX EndoAnchor System in a High Volume Tertiary Referral Centre Jim Zhong
SPOP001828	Diagnostic accuracy and endovascular treatment efficacy of renal arterial involvement in fibromuscular dysplasia John Sammut
SPOP001852	Evaluation of a novel, cheap and simple silicone based vascular phantom for ultrasound-guided vascular access training. Kivraj Sabarwal
SP001750	Evaluating the Introduction of an Interventional Radiology Clinic System for Patients Undergoing Varicocele Embolisation. Linda Watkins

SPOP001715	Diverse imaging features in Budd-Chiari syndrome and radiological interventions -Specialized institutional experience Maimoona Siddique
SP001782	Patient Experience of Uterine Fibroid Embolisation; A Single Centre Retrospective Study. Mark Gregory
SP001780	Patient Experience of Varicocele Embolisation; is it time for TripAdvisor? Mark Gregory
SPOP001765	Feasibility of an Outpatient Percutaneous Nephrostomy Service Matthew O'Connor
SPOP001976	Protection of Patients with Chronic Kidney Disease from Contrast Induced Acute Kidney Injury Following Primary Coronary Intervention - a Closed Loop Audit Mohammad Al-Tibi
OP001687	Superior hypogastric nerve block for post-uterine artery embolization analgesia: A review of one centre experience in United Arab Emirates Mohammed Ahmed
SPOP001866	Blunt traumatic aortic injury (TAI): The Saudi experience Mohammed Alaftan
SPOP001804	Revision Prostate Artery Embolisation - A look into the causes. Early results from a single institution Mohammed Hadi
SP001685	Low prevalence of abdominal aortic aneurysm in the UAE population between the ages of 55-75 years? Mohammed Zeki Ahmed
SPOP001872	Endovascular treatment of Transplant Renal Artery stenoses -a single centre experience Naomi Cameron
SPOP001695	Percutaneous Cholecystoduodenal Stenting in patients with a Cholecystotomy unsuitable for holecystectomy following Acute Cholecystitis and Gall Bladder Empyema Neil Gupta
SP001952	Outcomes following endovascular management of chronic mesenteric ischaemia: A single units results Neil Young
SPOP001824	Necrotic Pancreatic Collections - Radiological guided solutions. 10 year review of practice at a Territory referral HPB centre Paul Jenkins
SPOP001832	Safety, technical success and diagnostic accuracy of transjugular liver biopsy in adults and children with native and transplant livers. Priyan Tantrige
SPOP001955	Safety and efficacy of transradial access for hepatic arterial embolizations: a single centre, single operator experience. Ramanivas Sundareyan
SP001946	The provision of interventional radiology services for paediatric trauma in England Rebecca Warren
SP001935	The use of biodegradable biliary stents for the treatment of biliary strictures following paediatric orthotopic liver transplantation. Rebecca Warren

SP001931	Percutaneous biliary intervention for the treatment of paediatric biliary complications: A 24 year experience Rebecca Warren
SP001892	Out-of-hours endovascular haemorrhage control procedures: one-year experience of a pilot multicentre registry Richard White
SPOP001830	IVC filter retrieval audit 2016-2018 Rohit Rajamohan
SPOP001941	Dynamic contrast enhanced MRI derived pharmacokinetic parameters and the relationship to outcomes following prostate artery embolisation Ruben Geevarghese
SPOP001932	Plugged percutaneous liver biopsy: What's the effect on pain? Russell Frood
SPOP001924	Management of Intrahepatic ductal stones with or without previous biliary-enteric anastomosis, single centre experience from UAE. Shahabazali Patil
SPOP001908	The effectiveness of stent graft placement to treat cephalic arch stenosis in patients with dysfunctional arteriovenous fistulas Stefan Lam
SPOP001734	Have patient radiation doses within Interventional Radiology been affected by the change in occupational dose limits? -A single site study Stephanie Pennington
SPOP001945	Prostate Artery Embolisation: Single Centre Review of Procedural Radiation Exposure Stuart Breakey
SPOP001769	Objective Patient Factors Contributing to the Technical Difficulty of Prostate Artery Embolisation Thomas Barge
SPOP001934	Transcatheter arterial embolisation in non-variceal gastro-intestinal haemorrhage . Thomas Welsh
SPOP001916	Prostate artery embolisation : A five year review of results in a single tertiary centre. Yee Mei Koay
SPOP001850	IVC filter retrieval : A two-year review in a tertiary centre Yee Mei Koay
SP001865	Review of Radiofrequency Ablation of Neuroendocrine Liver Metastases Yiwang Xu
SP001864	Retrieval of Inferior Vena Cava Filters: Factors Affecting Technical Success and Complexity. A Multicentre UK Audit Yiwang Xu
OP001688	Are foundation doctors adequately exposed to Interventional Radiology in the United Kingdom? Zaid Alsafi
SP001911	An audit to evaluate the success rate of CT guided biopsies in Intervention Radiology at our trust Zubair Sarang

EP001818	Manipulation of Peritoneal dialysis catheter by Interventional Radiologists. A . M . Zafar
EP001969	The Novel Use of Regional Nerve Blocks in SFA Angioplasty Abdul Munshi
EP001902	Imaging guided drainage of neck abscess, can it replace surgery? Ahmed Aly
EP001901	Percutaneous imaging guided ablation of solitary adrenal lesions: the basics. Ahmed Aly
EP001900	Imaging of ablated renal masses: What every radiologist needs to know. Ahmed Aly
EP001870	Interventional Radiology Mortality and Morbidity meeting (IRMM) improvement update. Alex Nath
EP001974	Vascular Surgery Trainee Experience in Peripheral Endovascular Therapy: Role of Interventional Radiologists Ali Navi
EP001770	Ex-STENT-ing skills & reducing costs in EVAR Amanda Lai Kam Yang
EP001889	The role of elective and emergency interventional radiology in post partum haemorrhage - current best practice Amit Gupta
EP001888	Uterine artery embolisation for the treatment of adenomyosis - a review of current literature Amit Gupta
EP001887	Trachea-bronchial stenting, Y we no longer kiss; experience from a single tertiary referral centre Amit Gupta
EP001883	Endovascular arterio-venous fistula formation - a viable alternative to surgical fistula formation? Amit Gupta
EP001975	Radiology Led Discharge: A Novel Ambulatory Model For Percutaneous Lung Biopsy Azhar Ali
EP001972	Revolutionising a multi-disciplinary-team approach in the management of diabetic foot disease Azhar Ali
EP001909	Percutaneous varicocele embolization using CO2, gadolinium and lipiodol as contrast agents in a patient with iodinated contrast allergy. Ben Thomson
EP001796	Acute Mesenteric Ischaemia - The Role of Endovascular Treatment Benjamin Hawthorn
EP001942	Single-step Retrograde Insertion of Bander Ureteric Stents in Ureteroileal Conduits Complicated by Ureteroileal Anastomotic Strictures Bhavin Kawa
EP001939	Percutaneous Transhepatic Stenting for Afferent Loop Syndrome Bhavin Kawa

EP001953	Percutaneous Cholecystostomy : Management choice for acute cholecystitis in high risk patients Bhavna Pitrola
EP001846	Retrograde percutaneous embolisation of haemorrhaging parastomal varices Canice O'Mahony
EP001847	Significant unexpected findings in CT Angiography for patients undergoing Transcatheter aortic valve implantation (TAVI) Ceri Rowlands
EP001746	Custom Logbook for interventional Radiology Practice Christopher Day
EP001783	A Decade of Intravascular Foreign Bodies: Retrieval Strategies Conor Aleman
EP001813	Renal Artery Embolisation in the Emergency and Elective Settings Daniel Borg
EP001882	Strategies for the endovascular management of visceral artery aneurysm (VAA) / pseudoaneurysm (VAPA) Hanish Nagar
EP001834	Acute endovascular management of superior mesenteric artery injury secondary to penetrating trauma James Davies
EP001951	Making collaborative research easier Jay Pancholi
EP001753	The material science of stents - what every interventional radiologist needs to know Jestine Ang
EP001856	Imaging findings after irreversible electroporation of malignant renal tumours Jim Zhong
EP001768	No phantom? No problem. Implementing the use of low cost equipment to provide opportunistic simulation training in ultrasound-guided nephrostomy. Joanne Todd
EP001949	Visceral artery aneurysm and pseudoaneurysm Intervention: Key considerations and options Joe Woodhouse
EP001880	Arterial thoracic outlet syndrome and subclavian vessel injury following both treated and untreated clavicular trauma John Sammut
EP001771	Communication Issues within Interventional Radiology Kayleigh Hackett
EP001928	Tools of the Trade: Needles, Wires and Catheters Kiran Reddy
EP001739	Guidewire perforation and compartment syndrome after lower extremity angioplasty Krishanth Ganesan
EP001904	CT fluoroscopy guided percutaneous embolization of type II endoleak. Why and how to do it? Mahmoud Ali

EP001903	Role of interventional radiology in management of acute pancreatitis complications. Mahmoud Ali
EP001689	Role of the IR CNS in streamlining vascular patient flow within IR Marcos Bango Garcia
EP001790	Embolisation of an acquired pulmonary artery pseudoaneurysm: An overlooked cause of haemoptysis Martin Mariappan
EP001681	Use of a DROP Form to ensure Montgomery Compliant Consent for Interventional Radiology Procedures Neil Gupta
EP001713	Pictorial review on the indications, angiographic apperances and the technique of renal artery embolisation Neville Nicholas
EP001722	The role of multi-modality fusion imaging with CT/Fluoroscopy for TIPSS Procedures using Philips Vessel Navigator Software Patrick Doherty
EP001707	Combined IR and cardiology pulmonary vein stenting for stenosis following catheter ablation procedure Radoslaw A Rippel
EP001789	Difficult embolisation - complementary roles of endovascular and EUS guided techniques Ramanivas Sundareyan
EP001788	Role of trans radial access in treating acute gastro intestinal haemorrhage - current role and learning from single centre experience Ramanivas Sundareyan
EP001879	Consent in Intervention Radiology following Montgomery versus Lanarkshire? Rushabh Shah
EP001898	Learning points from caecostomy for large bowel decompression Salman Arain
EP001800	Computed Tomographic (CT) angiogram appearances of mycotic aortic aneurysms pre and post stent graft exclusion Sapna Puppala
EP001726	Utilisation of a stereotactic navigation system for the ablation of hepatic tumours that are difficult to treat using conventional percutaneous methods Saqib Butt
EP001950	IVC Filter Retrievals - Device Related Complications, Advanced Retrieval Tools and Techniques Shahroz Aziz
EP001875	Occupational Radiation Protection During Fluoroscopy Procedures Shahroz Aziz
EP001829	Angiographic Classification of Fibromuscular Dysplasia Sidharth Srinivas
EP001766	Pelvic Congestion Syndrome (PCS): Demystifying an under diagnosed and under treated condition Sofia Hasan
EP001815	When the cat's away the mice will play - training of Interventional Radiology Trainees and Advanced Radiographer Practitioners in Uroradiology. Steven Kennish

EP001968	Lessons Learned; Dilemmas in Salvaging a Catastrophic Bleed Post Renal Biopsy Sudeep Biswas
EP001842	An alternative approach to biliary stent insertion - Utilising the gallbladder for transcholecystic access Syed Rahman
EP001836	Challenges and alternatives to using Balloon occluded Retrograde Transvenous Obliteration in gastric variceal bleeding Syed Rahman
EP001905	Image guided peripheral nerve blocks: an adjunct to pain management during IR procedures to reduce opioid-related side effects Timothy Hallman
EP001912	A proposal on developing a method to integrate the BSIR Intervention Radiology Undergraduate Curriculum into medical student teaching using structured teaching and low fidelity simulation Zubair Sarang

Digital posters can viewed at the poster station in exchnage foyer or on the meeting microsite: **meeting.bsir.org**



BSIR 2020 ANNUAL METING

MEETING ANNOUNCEMENT

2ND-4TH DECEMBER 2020 SEC, Glasgow, UK

Deadline for abstracts: 31st March 2020 Deadline for Case Study Scholarships: 20th June 2020 Deadline for medical students F1 2 Drs: 15th August 2020



FOR ALL MEETING & EXHIBITION INFORMATION:

British Society of Interventional Radiology (BSIR) 63 Lincoln's Inn Fields | London WC2A 3JW Tel: +44 (0)20 7406 5998 | Email: office@bsir.org | Web: www.bsir.org



SPONSORS LIST

SPONSORS:

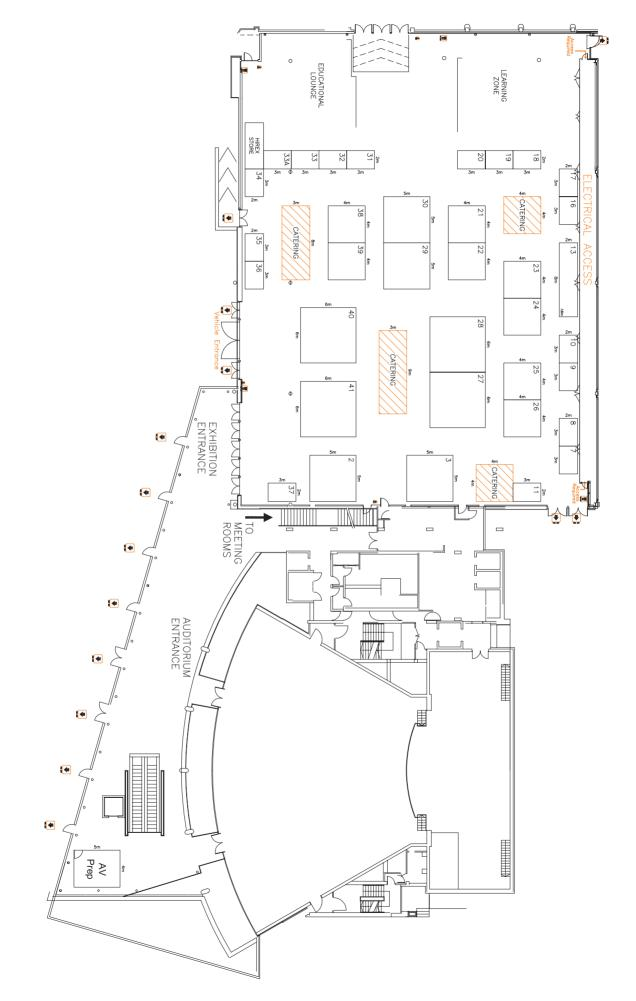
STAND:

TABLE TOPS

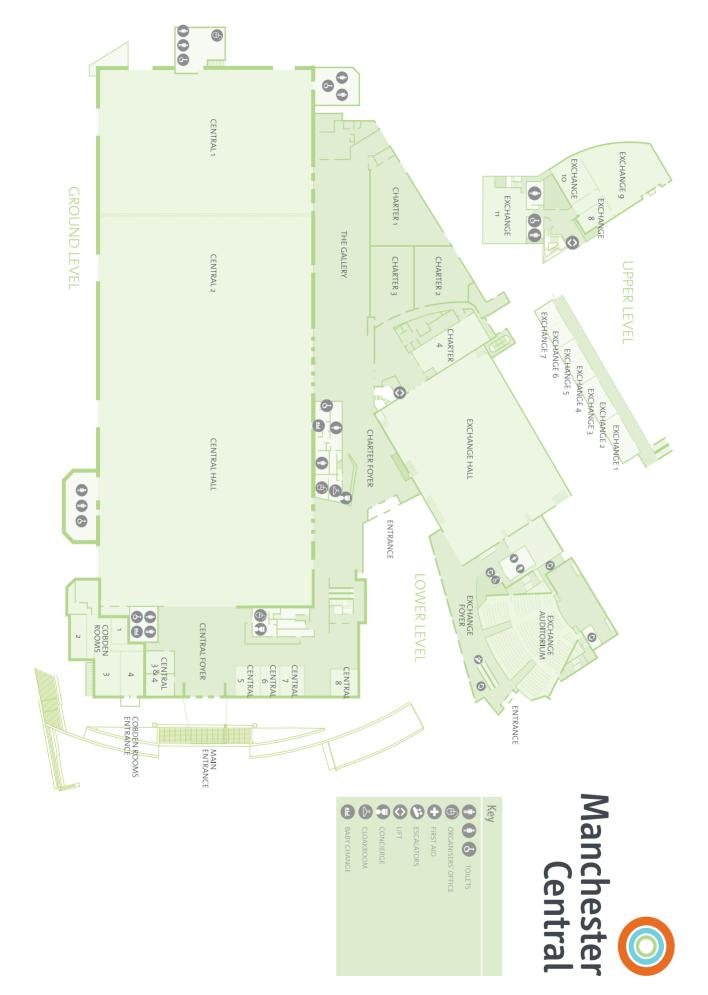
R-Action Distribution Ltd	TT
Biba Medical	TT
BASIL-3 Trial	TT
AprioMed	TT
CIRSE	TT

sponsor bios available on the bsir 2019 microsite: meeting.bsir.org

FLOOR PLAN



SITE PLAN



SOCIAL MEDIA HUB

#BSIR2019





Boston Scientific welcomes BTG

Engineered for Impact

We are excited to announce that BTG is now officially part of Boston Scientific.

By merging our leading interventional oncology, venous and arterial portfolios, as well as our continuing investment in clinical science and medical education, we are positioned to be a complete clinical partner for our physicians. More importantly, as one organisation, we can advance vascular and cancer solutions for more patients around the world.

We're proud to be part of BSIR – please come and see us on our booth.

© 2019 Boston Scientific Corporation or its affiliates. All rights reserved. CE-DCBL-1900052. October 2019. Marcomms.

Be guided by the science of TPO-RAs:

An interactive session on innovation in the management of severe thrombocytopenia in patients with chronic liver disease undergoing planned invasive procedures

Thursday 14th November 2019

Refreshments available from 09:45 Session: 10:00-10:55 Exchange 11

Faculty:

Dr Homoyoon Mehrzad Consultant Radiologist

Dr Andrew Holt Consultant Hepatologist

Queen Elizabeth Hospital Birmingham, University Hospitals Birmingham NHS Foundation Trust

*TPO-RAs: thrombopoietin receptor agonists



Our faculty want to hear from you! Help them prepare by posting your questions on the interactive platform. You can also participate in the case studies & polls and give your feedback www.discussradiology.com

> Join us at the symposium and interactive casestudy workshop, or visit the Shionogi booth to discover more

Severe thrombocytopenia (TCP) in chronic liver disease (CLD) patients increases the risk of bleeding associated with invasive procedures.¹⁻³

If bleeding risk cannot be managed, diagnostic and therapeutic procedures may have to be cancelled, delayed or avoided.⁴

With the advent of novel pharmacological options, is it now time to rethink how you manage your patients with severe TCP and CLD needing invasive procedures?

Mulpleo[®] (lusutrombopag) Prescribing Information

Mulpleo® (lusutrombopag) 3 mg film-coated tablets. Refer to full Summary of Product Characteristics (SmPC) before prescribing. Presentation: Each film-coated tablet contains 3 mg of lusutrombopag. Indication: Treatment of severe thrombocytopenia in adult patients with chronic liver disease undergoing invasive procedures. Dosage and administration: The recommended dose is one oral tablet once daily, with or without food, for 7 days. The procedure should be performed from day 9 after the start of treatment. Platelet count should be measured prior to the procedure. Contraindications: Hypersensitivity to the active substance or to any of the excipients. Warnings and precautions: Caution should be exercised with respect to thromboembolic events after invasive procedures as well as posttreatment regardless of platelet counts. Patients with thrombosis or thromboembolism, with a history of thrombosis or thromboembolism, with absence of hepatopetal blood flow in the main trunk of the portal vein, or patients with congenital coagulopathy should be clinically monitored when treated with lusutrombopag. Lusutrombopag should only be used in patients with severe (Child-Pugh class C) hepatic impairment if the expected benefit outweighs the expected risks. Due to the unstable nature of these patients, they should be supported in line with clinical practice by close monitoring for early signs of worsening or new onset hepatic encephalopathy, ascites, and thrombotic or bleeding tendency, through monitoring of liver function tests, tests used for assessing clotting status and through imaging of portal vasculature as needed. In patients with Child-Pugh class C liver disease and in patients with body weight <45 Kg platelet count should be measured at least once approximately 5 days after the first dose and as necessary thereafter and appropriate measures such as discontinuation of lusutrombopag should be taken, if the platelet count reaches ≥50,000/µL as a result of a 20,000/µL increase from baseline. The efficacy and safety of lusutrombopag have not

been established when administered before laparotomy, thoracotomy, open-heart surgery, cranictomy or excision of organs. Platelet count should be carefully monitored in patients with a history of splenectomy treated with lusutrombopag. Interferon preparations have been known to reduce platelet counts, therefore, this should be considered when co-administering lusutrombopag with interferon preparations. A potential interaction with either P-gp or BCRP inhibitors cannot be excluded, but no dose adjustment is necessary at the recommended clinical dosage of 3 mg in adults. **Pregnancy and lactation:** Should be used with contraception, not recommended during pregnancy and in women of childbearing potential not using contraception. Should not be administered to breast-feeding women. **Undesirable effects:** Common: headache, nausea, portal vein thrombosis and rash. **Legal classification:** Prescription only medicine. **MA number:** EU/1/18/1348. **Pack sizes and cost:** 7 tablets £800.00. **MA holder:** Shionogi B.V., Kingsfordweg 151, 1043GR, Amsterdam, The Netherlands. **Date of preparation:** July 2019.

This medicinal product is subject to additional monitoring. This will allow quick identification of new safety information. Adverse events should be reported. Reporting forms and information can be found at https://yellowcard.mhra.gov.uk. Adverse events should also be reported to Shionogi on 02030534190 or via contact@shionogi.eu

Shionogi Europe, 33 Kingsway, London WC2B 6UF, UK, Tel: +44 203 053 4190, email: contact@shionogi.eu

This session is organised and funded by Shionogi

Abbreviations: CLD: chronic liver disease; TCP: thrombocytopenia References:

Seeff LB et al., Clin Gastroenterol Hepatol. 2010;8(10):877-883;
 Giannini EG et al., Clin Gastroenterol Hepatol. 2010;8(10):899-902;
 Glance LG et al., Anesthesiology. 2014;120(1):62-75.
 Poordad F. Aliment Pharmacol Ther. 2007;26(Suppl 1):5-11.





Celebrating

30 Years





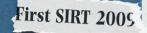
East/West

DVD is born'9

BERLIN WALL'8

First TEVAR'9

First Prostate 2009









EUROPEAN'9







First Carotid'8



Improving Patient Outcome

EMILY WHITE IS BORN'90

First Liver Transplant'89

First EVAR'90 Channel Tunnel opens'94

Dolly Cloned'97

Google Founded '98

Please contact BVM Medical at info@bvmmedical.com or 01455 614555

World Class Brands | People | Solutions

As part of the acquisition in 2018, Aquilant are now part of Healthcare21.

Who we are....

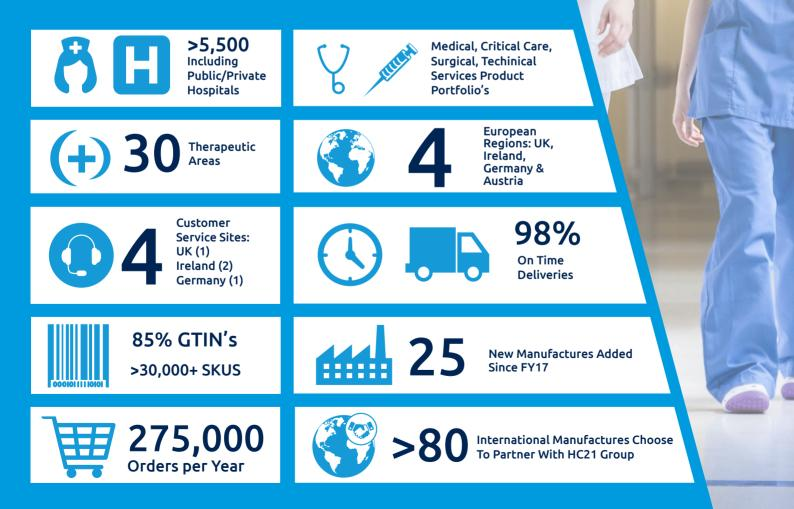
Established in 2003, Healthcare 21 is one of the largest privately owned healthcare companies in Western Europe, becoming a leading provider to all healthcare institutions with an expert team and an in-depth knowledge of the healthcare market.

What we do....

We are an innovative and leading provider of sales, marketing and distribution solutions for healthcare organisations and OEMs throughout Northern Europe.

How we do it....

Specialist and motivated medical sales teams with an in-depth knowledge and understanding of the healthcare market ensure we deliver a truly effective and efficient service for our partners and customers.



Unit B1-B2 Bond Close, Kingsland Business Park, Basingstoke, Hampshire, RG24 8PZ T: +44 (0) 845 605 5521 | E: contactus@hc21.co.uk T: +44 (0) 1256 306 506 | E: contactus@aquilantservices.com



Fire 多方个



BSIR IOUK ANNUAL MEETING

19TH - 20TH MAY 2020

The Christie NHS Foundation Trust, Manchester, UK

Two day meeting with State of the Art Lectures, Updates and hands-on Interactive and Practical workshops within the field of Interventional Oncology as well as a Technical Exhibition

Abstract deadline: 31st March 2020 Details and Submission via bsir.org



For all meeting information and inquiries please contact

BSIR Meeting Office, British Society of Interventional Radiology (BSIR) 63 Lincoln's Inn Fields, London WC2A 3JW Tel: +44 (0)20 7406 5998 | Direct: +44 (0)141 942 8104 Email: meeting@bsir.org | Website: www.bsir.org (meeting section)







SAVE THE DATE

1ST & 2ND OCTOBER 2020

ROYAL COLLEGE OF PHYSICIANS & SURGEONS OF GLASGOW 232-242 ST VINCENT STREET, GLASGOW, G2 5RJ

VASBI OFFICE | PO BOX 2769 | BEARSDEN | GLASGOW | G61 4WR T: +44 (0)141 942 8104 | E: VASBI.ORG@GMAIL.COM | W: VASBI.ORG.UK





Reduce microspheres reflux¹. Go with the flow.



G • • •

Flow dynamics based technology. Contrast media fluid barrier.

Guerbet |

1. Vessel Flow Dynamic Indication (Beads Reflux) Bench Test report TR-002.

SEQURE® is a class IIb medical device intended for use by interventional radiologists and interventional oncologists for the infusion of contrast media into all peripheral vessels and for drug infusion in intra-arterial therapy, and infusion of embolic materials. They should not be used in cerebral vessels. For complete information about precautions and optimal usage conditions for these medical devices, we recommend consulting the instructions for use supplied with each device or with your local Guerbet representative(s). Information for use only in countries with applicable health authority registrations. Notified Body: MedCert 0482. Manufacturer: Accurate Medical Therapeutics Ltd. EC Rep: Guerbet. Document creation date: May 2019. SEQURE® is a registered trademark of Guerbet Group or its affiliates.